
## **QUALITY & SAFETY DASHBOARD**

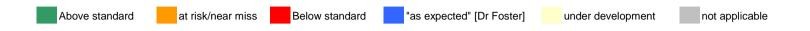
**NOVEMBER 2011** 

Above standard

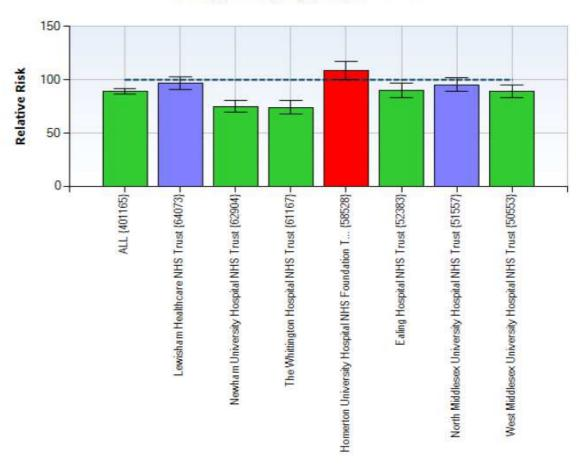


under development

Appendix 3 IC & Acute Surgery, Cancer & Women, Children **TRUST Summary** Domain Medicine Diagnostics & Families **Quality & Safety Outcomes** MRSA bacteraemia C difficile E. coli 48 MSSA 20 Number of Serious Incidents 3 Hospital SMR Summary Hospital Level Mortality Indicator Deaths in low risk conditions Deaths after surgery Post operative sepsis Grade 2/3/4 Pressure ulcers Falls in hospital VTE screening Hospital acquired VTE rate Appropriate prophylaxis for VTE **Clinical Effectiveness** Safety Alerts compliance Emergency Readmission rate Helping older people recover their independence after injury or illness Emergency admission rate for LTC Emergency admission rate for Paediatric conditions (asthma, epilepsy, diabetes) Emergency admission rate for VTE Safeguarding Incident reporting rate/1000 adms/contacts **Patient Experience** Net promoter score - Wards low data Net promoter score - OP Net promoter score - ED no data no data Net promoter score - Community low data low data low data low data Single Sex Accommodation Complaints per 10,000 activity Complaints Responded in time **Early Warnings** Staff Sickness Vacancy rates wait for HR data Turnover Mandatory training Below standard at risk/near miss "as expected" [Dr Foster] not applicable



## Mortality (in-hospital) | Diagnoses - All



Peer (Unit)