
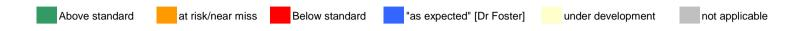
QUALITY & SAFETY DASHBOARD

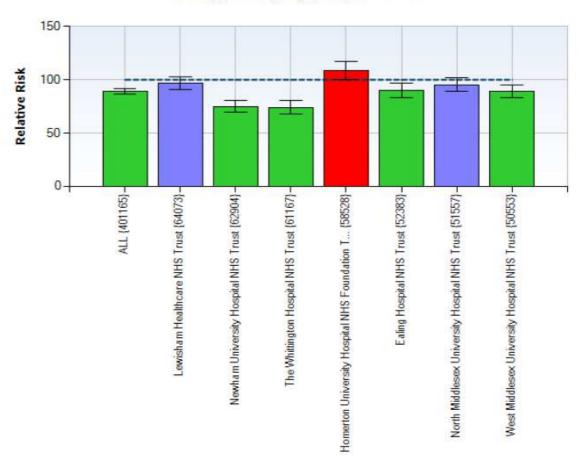




Domain	TRUST Summary	IC & Acute Medicine	Surgery, Cancer & Diagnostics	Women, Children & Families
Quality & Safety Outcomes				
MRSA bacteraemia				
C difficile				
E. coli	41			
MSSA	18			
Number of Serious Incidents	8	3	1	4
Hospital SMR				
Summary Hospital Level Mortality Indicator				
Deaths in low risk conditions				
Deaths after surgery				
Post operative sepsis				
Grade 3/4 Pressure ulcers				
Falls in hospital		22	4	1
VTE screening				
Hospital acquired VTE rate				
Appropriate prophylaxis for VTE				
Clinical Effectiveness				
Safety Alerts compliance				
Emergency Readmission rate				
Helping older people recover their independence after injury or illness				
Emergency admission rate for LTC				
Emergency admission rate for Paediatric conditions (asthma, epilepsy, diabetes)				
Emergency admission rate for VTE				
Safeguarding				
Incident reporting rate/1000 adms/contacts	4.59	3.27	2.36	21.28
Patient Experience	1			
Net promoter score - Wards				no data
Net promoter score - OP				
Net promoter score - ED	no data	no data		
Net promoter score - Community	low data	low data	low data	low data
Single Sex Accommodation				
Cleanliness				
Complaints per 10,000 activity	0.7	2.42	0.44	7.8
Complaints Responded in time				
Early Warnings				
Staff Sickness				
Vacancy rates		wait for HR data	wait for HR data	wait for HR data
Turnover		wait for HR data	wait for HR data	wait for HR data
Mandatory training				



Mortality (in-hospital) | Diagnoses - All



Peer (Unit)